


Broom

The hydraulic rotary broom from HLA Attachments features a unique forward and lateral float. As the gauge wheels glide over the ground the broom is able to adjust to the contours as they rise and fall. During transport the spring assist on the forward float and the bottom stop on the lateral float provide a firm rest to ensure safe travel.



The hydraulic rotary broom comes ready with everything you need including hydraulic hoses, flat-faced couplers, and an electric selector valve, and wire kit. Hooked up and ready to go, the broom's direct motor drive requires 12-20 GPM of hydraulic flow to turn the 26" diameter poly/steel wafers.

FEATURES & OPTIONS







Forward Float


Springs located near the top of the mount help offset the broom's weight, allowing it to pass easily over most surfaces.

Lateral Float

The lateral float allows the broom to oscillate up to 3° helping to keep even contact across the width of the broom.

Gauge Wheels

The fixed gauge wheels provide consistent spacing ensuring that the right amount of bristle comes in contact with the ground.





Hydraulic Angling

The broom angles 30° in both directions allowing the operator to windrow and direct swept materials away from grassy areas or vehicles.

Reversible Action (Opt.)

The optional reversible action allows operators to sweep materials away from tough to reach places, such as buildings and obstacles, for a cleaner finish.

Pick Up **Broom**

Built on HLA's Hydraulic Rotary Broom, the Pick Up Broom adds a pick up bucket that catches the dust and debris from the rotary broom and contains it removing chances of dust clouds in the air. The Pick Up Broom also features an adjustable chain that attaches to your equipment and the broom keeping the broom upright at an adjustable angle, allowing you to dump out the contents of the bucket quickly and easily.



FEATURES



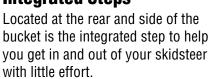
Motor Guard

debris.

The guard protects the

hydraulic motor from loose







Gauge Wheel

The fixed gauge wheel provides consistent spacing ensuring that the right amount of bristle comes in contact with the ground.



Rubber Guard Adjustable Bristle Position

The broom's bristles can be raised or lowered allowing you to fine tune the amount of contact the bristles have with the ground.



The standard rubber guard protects the operator and bystanders by restricting the amount of loose debris.

Easy Clean Out

This adjustable chain keeps the broom parallel to the ground when tilting the bucket, allowing you to dump out the bucket contents.




50/50 Poly & Steel Bristle Wafers

The standard poly steel bristles aggressively clean your lot while decreasing bristle breakage. Available on both the Rotary Broom and the Rotary Pick Up Broom.



All Poly Bristle Wafers (Opt.)

Gentler on the sweeping surface, the optional poly bristles are available for both the Rotary Broom and the Rotary Pick Up Broom.



Dust Suppression Water Kit (Opt.)

The optional water kit allows operators to put down a fine mist to aid with dust suppression. It features a 25 gal. tank and single fan nozzle.

	BR60	BR72	BR84	BR96	BRB60	BRB72	BRB84	BRB96	
Width	60"	72"	84"	96"	72"	72"	84"	96"	
Motor Drive	Hydraulic Direct	Hydraulic Direct	Hydraulic Direct	Hydraulic Direct	Hydraulic Direct	Hydraulic Direct	Hydraulic Direct	Hydraulic Direct	
Oil Flow	12-20 GPM	12-20 GPM	12-20 GPM						
Wafer Diameter	26"	26"	26"	26"	26"	26"	26"	26"	
Wafer Type	Poly/Steel	Poly/Steel	Poly/Steel	Poly/Steel	Poly/Steel	Poly/Steel	Poly/Steel	Poly/Steel	
Wafer Type (Opt.)	Poly	Poly	Poly	Poly	Poly	Poly	Poly	Poly	
Weight	1,040 lbs.	1,075 lbs.	1,110 lbs.	1,145 lbs.	1,045 lbs.	1,165 lbs.	1,255 lbs.	1,410 lbs.	
Hydraulic Angling	30°	30°	30°	30°	NA	NA	NA	NA	
Lateral Float	Yes	Yes	Yes	Yes	NA	NA	NA	NA	
Forward Float	Yes	Yes	Yes	Yes	NA	NA	NA	NA	
Gauge Wheels	Fixed	Fixed	Fixed	Fixed	Fixed	Fixed	Fixed	Fixed	
Reverse	Optional	Optional	Optional	Optional	Yes	Yes	Yes	Yes	
Water Kit	Optional	Optional	Optional	Optional	Optional	Optional	Optional	Optional	
Cutting Edge	-	-	-	-	Rep	Replaceable 3/4 x 6 Double Bevel Edge			



8082 Road 129, R.R.#3 Listowel, ON, Canada N4W 3G8 Tel. (519) 291-4162 Toll Free (866) 567-4162 Fax (519) 291-5388 sales@horstwelding.com

www.hlaattachments.com

Authorized Dealer: